

the sensor people

MLD 500, MLD 300 Multiple Light Beam Safety Devices and

transceiver with integrated muting



MLD – the cost-effective alternative.

The new Multiple Light Beam Safety Devices with integrated cost savings potential.

The Multiple Light Beam Safety Devices of the MLD 300 and MLD 500 series are active opto-electronic protective devices for persons at access points or at hazard locations of machines and plants. They are available as 2-, 3- and 4-beam transmitter-receiver systems as well as 2- and, for the first time, 3-beam transceiver systems.

The user can select from a number of function classes (device versions) and, thus, appropriately determine the performance of his safety sensor for the application and the respective requirements.

In addition to the start/restart interlock and contactor monitoring functions, various muting modes can be selected. No PC is necessary for configuration, as the functions are set via the pin assignments at the connection of the devices. Thus, no additional modules are required and, should it be necessary to exchange a device, the sensor does not need to be reconfigured.

Standards conformity	MLD 300	MLD 500
Type in accordance with IEC/EN 61496	Type 2	Type 4
SIL in accordance with IEC 61508 and IEC/EN 62061	SIL 2	SIL 3
Performance Level (PL) in accordance with EN ISO 13849-1	PL d	PL e

Access guarding, perimeter guarding, muting – your requirements are decisive.



Transceiver innovation The new 3-beam transceiver can replace more complex systems

Suitable for low temperature environment Completely functional up to -30 °C

Simple start-up

All settings, e.g. configuration of the muting modes, are made without the use of a PC; a device can be replaced by means of Plug & Play via M12 connection technology without any programming

Device versions with integrated AS-i Safety interface Direct connection to the AS is bug without additional coupling module

Direct connection to the AS-i bus without additional coupling modules

Muting without additional devices

Integrated muting functions, configurable via pin assignments. Muting indicators optionally included in the receiver. Pre-mounted Muting Sensor Sets for L- and T-designs enable sequential and parallel muting

Fast and precise laser alignment

Integrated laser alignment aid (option) for easy and fast alignment for long distances

7-segment display

Easy determination of the sensor behavior and appropriate countermeasures


Whether transceiver or transmitter-receiver system – the MLD advantages are always included.

The respective equipment (function class) of the MLD series can be selected depending on the application. This applies not only to integrated muting functions, but also to other optional performance characteristics. The MLD 330 and MLD 530 series has, for example, a 7-segment display, which you can use to immediately determine the cause of sensor behavior and initiate the proper countermeasures.

Transceiver system

This system consists of an active transceiver (transmitter/ receiver in one housing) and a passive Deflecting Mirror without electrical connection.

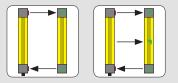
- 2- and 3-beam systems available
- Operating range from 0.5 to 8 m
- M12 connection technology, also with integrated AS-i Safety interface
- High robustness against interference through multiple scanning



Transmitter-receiver system

The system of separate transmitter and receiver increases the operating ranges.

- 2-, 3- and 4-beam systems available
 Operating range type 1 (MLD...-R /-T): 0.5 to 50 m
- Operating range type 2 (MLD...-xR /-xT): 20 to 70 m
- M12 connection technology, also with integrated AS-i Safety interface
- High robustness against interference through multiple scanning



	<mark><mark>┣╼╼┫</mark> │</mark>

Function	MLD 310 MLD 312 * MLD 510	MLD 320 MLD 520	MLD 330 MLD 530	MLD 335 MLD 535
Automatic start/restart	Х	Х		
Start/restart interlock (RES)		Х	Х	Х
Contactor monitoring (EDM), selectable		Х	Х	Х
Configurable operating modes		Х	Х	Х
2-sensor muting (parallel, sequential)			Х	
4-sensor muting (sequential)				Х
Laser alignment aid (optional for transmitter-receiver systems)	Х	Х		

*) MLD 312 with external test

Alignment and mounting - a child's play.

Easy alignment with integrated laser alignment aid.

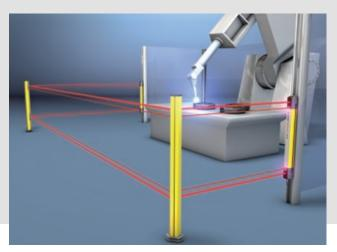
The series is predestined for wide-area perimeter guarding, which is realized with Deflecting Mirrors. With the integrated laser alignment aid, adjustment of such safeguards is noticeably simplified. A reflective element integrated in the cap on the receiver side of the system ensures clear visibility of the alignment laser spot, even over long distances. The Deflecting Mirror columns necessary for perimeter guarding are simply and quickly aligned, step-by-step. The setup time is considerably reduced.

BT-240 swivel mount (optional)

With the swivel mount, the safety sensor can be flexibly turned 240° on its own axis, easily aligned and reliably mounted – an extremely practical solution for further simplifying use of the devices and for accelerating the installation.

BT-P40 clamp bracket (optional)

With the clamp brackets, the safety sensor can, when used in device columns, be flexibly adjusted in height and easily aligned in its vertical position.



Easy alignment with integrated laser alignment aid when setting up access guarding.

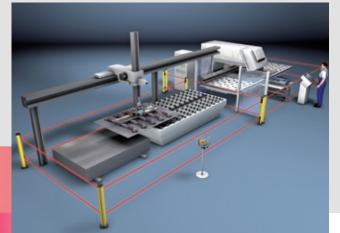



Integrated AS-i interface.



The Multiple Light Beam Safety Devices of the MLD series are available with an integrated AS-i Safety interface.

The MLD/AS-i safety sensors can be integrated immediately into the AS-interface network, i.e., without additional safety-oriented coupling modules and hence cost-effectively.





Configure muting modes without a PC.

With the Multiple Light Beam Safety Devices of the MLD series, a total of 6 different muting operating modes can easily be set. Configuration is performed by means of wiring or pin assignments at the plug and socket. Further auxiliary equipment, such as a PC, software etc., is no longer required and additional muting devices are not required. When setting up the muting application, this considerably simplifies the overall construction.

Freely configurable muting!

With the individual operating modes, the sensor is well equipped for a wide range of muting applications. In addition to 2- and 4-sensor muting (parallel, sequential), partial muting is, for example, also possible. In this case, the lower beams can be muted while the upper beam remains active. As a result, a safeguard that would otherwise be necessary, e.g. by means of guards or other protective sensors, can be eliminated.

Helps reduce cabling!

If a muting signal comes from a system control, the user can use the 8-pin plug (machine interface) directly on the sensor for this signal. This reduces cabling requirements. Furthermore, the muting enable function can be used to enable or disable the muting sequence via an external signal. This increases security against tampering.




Muting accessories for automated transfer stations.


Whether for parallel or sequential muting – MLD devices are designed to simplify the setup of muting solutions as much as possible. For example, various Muting Sensor Sets with pre-mounted sensors make installation fast and easy.

MLD in L-shape design for 2-sensor sequential muting.

The Muting Sensor Set, available as an accessory, includes two sensors or two reflectors. The entire device is premounted and prealigned.

L-shape designs are used in situations where pallets exit danger zones, particularly if little space is available outside of the danger zone.






MLD accessories for **T-shape design** for 4-sensor sequential muting and 2-sensor parallel muting.

With these muting types, the transport material can be moved through the protected field in both directions.

Sequential muting is used if the specific application situation requires that the muting sensor light beams do not cross, but must instead be parallel, e.g. due to reflective materials or interfering environmental conditions. Muting occurs both during the forward movement as well as during the backward movement. Decisive for the triggering of muting is the sequence in which the muting sensors are activated. With the Muting Sensor Set, the user no longer needs to worry about how the muting sensors are configured.



Safeguarding with and without muting – simply innovative!

The series can be used with standard access guarding as well as for applications where sequential or parallel muting is required. Here, too: just connect and the device is immediately ready.

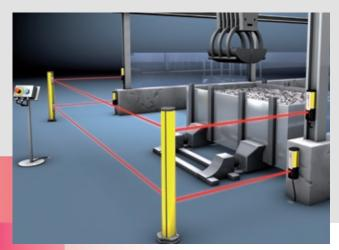
Access guarding with MLD 500 Multiple Light Beam Safety Devices in a robotics application.



Access guarding with 3-beam transceiver of the MLD 300 series for conveyor and storage systems.



MLD 500 Single Light Beam Safety Devices complement the MLD series and are used, for example, if Multiple Light Beam Safety Devices are not suitable due to the mounting options present at the application site. MLD 500 Multiple Light Beam Safety Device with integrated muting indicator in an AS-i Safety application with sequential muting.





AS-i-based muting – simple, efficient, economical.

MLD with ASM - a very good team.

In cooperation with the Leuze electronic Safety Monitor ASM-m, the MLD Multiple Light Beam Safety Devices permit the easy construction of access guarding with muting based on AS-i Safety at Work.

Fewer addresses - more slaves.

The ASM-m Safety Monitor takes care of controlling the muting process, including driving the muting indicator integrated into the MLD via AS-interface. It is now no longer

necessary to assign an AS-i slave address specifically for the muting indicator. This also applies to an external muting indicator connected to the local socket of the safety sensor.

This saving allows even more AS-i slaves, such as safety sensors, to be connected to an AS-i network for each AS-i Safety Monitor.





Optoelectronic Sensors

Cubic Series Cylindrical Sensors, Mini Sensors, Fiber Optic Amplifiers Measuring Sensors Special Sensors Light Curtains Forked Sensors Double Sheet Monitoring, Splice Detection Inductive Switches Accessories

Identification Systems Data Transmission Systems Distance Measurement

Barcode Readers RF-IDent-System Modular Interfacing Units Industrial Image Processing Systems Optical Data Transmission Systems Optical Distance Measurement/Positioning Mobile Code Readers

Safety Sensors Safety Systems Safety Services

Safety Laser Scanners Safety Light Curtains Transceivers and Multiple Light Beam Safety Devices Single Light Beam Safety Devices AS-i-Safety Product Range Safety Sensor Technology for PROFIBUS DP Safety Switches, Safety Locking Devices and Safety Command Devices Safety Relays Sensor Accessories and Signal Devices Safety Engineering Software Machine Safety Services

Leuze electronic GmbH + Co. KG In der Braike 1 D-73277 Owen/Germany Phone +49(0)7021/573-0 Fax +49(0)7021/573-199 info@leuze.de www.leuze.com